





INTRODUCING YOURSELF AND OTHERS

UNIT 1 | CYCLE 1







IN THIS UNIT, YOU WILL LEARN ABOUT:

- 1. Greetings and farewells.
- 2. Countries and nationalities.
- 3. Numbers.
- 4. Giving personal information.
- 5. WH question words.





LET'S TALK ABOUT OURSELVES!

What's your name?

Where do you live? What is your occupation?

What do you like to do in your free time?







Name:EnriqueLast name:Perez AlvaradoCountry:ColombiaCity:ArmeniaAddress:10 street #21Age:31Occupation:ProgrammerPhone number:316 346 1236Date of birth:March 7, 1992


Gender: Male: X____ Female:







How old are you?









LET'S PRACTICE

Go to Wordwall and do the activity proposed.

https://wordwall.net/es/resource/12491630/personal-information





LET'S PRACTICE LISTENING

Go to Live worksheet and do the activity proposed.

https://es.liveworksheets.com/worksheets/en/English as a Second Language (E SL)/Personal information/LISTENING P. INFO.Amerpassport hi1907262gu









GREETINGS & FAREWELLS







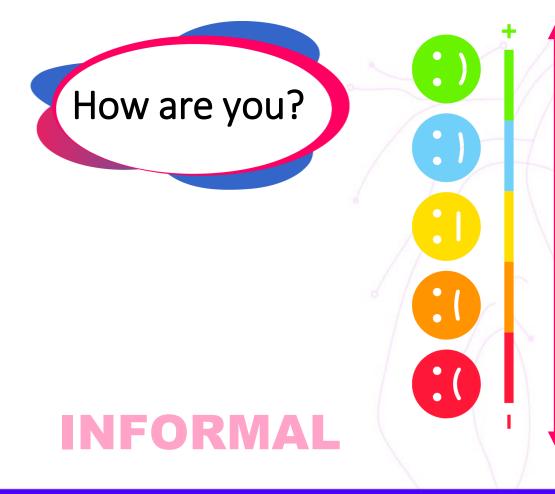
GREETINGS

FORMAL	INFORMAL
Hello!	Hi!
How are you?	How are you doing!
How's everything going?	What's up?
Nice to meet you.	Hey!
Pleased to meet you too.	What's new?
Good morning, afternoon, evening	What's going on?
Good to see you!	How's life?
How do you do?	How is it going?





RESPONSES



El futuro digital es de todos

MinTIC

Fantastic! Couldn't be better. Great! Pretty good. Things are good. Can't complain. Okay. Not bad. I'm alright. Hangin' in there. Been better. Not so great. Terrible.

These are repones you can use with a friend.





RESPONSES

Thank you!

El futuro digital es de todos

MinTIC

POLITE

Thank you so much.

You're welcome!

Not at all. It's my pleasure. The pleasure was mine. Don't mention it.






FAREWELLS

Have a good day! Have a nice day! Take care. Have a good one. God bless you.

FORMAL


Bye! So long. See you later. See you soon! Talk to you later. Bye bye! l'm off. Take it easy. Gotta go.











Let's practice some numbers from 1 to 100. It does not matter if you get some wrong.









Go to Quizizz and try to get the highest score. Good luck!

https://quizizz.com/admin/quiz/62508953901cd6001d40ac54





El futuro digital MinTIC

NUMBERS



1	One	11	Eleven	21	Twenty One
2	Two	12	Twelve	22	Twenty two
3	Three	13	Thirteen	23	Twenty three
4	Four	14	Fourteen	30	Thirty
5	Five	15	Fifteen	40	Forty
				50	Fifty
6	Six	16	Sixteen	60	Sixty
7	Seven	17	Seventeen	70	Seventy
8	Eight	18	Eighteen	80	eighty
9	Nine	19	Nineteen	90	ninety
10	Ten	20	twenty	100	One hundred





El futuro digital MinTIC

LARGE NUMBERS



101	One hundred
102	One hundred (and) one
111	One hundred (and) eleven
200	Two hundred
300	Three hundred
400	Four hundred
500	Five hundred
600	Six hundred
700	Seven hundred
800	Eight hundred
900	Nine hundred

1.000	One thousand
2.000	Two thousand
10.000	Ten thousand
100.000	One hundred thousand
1.000.000	One million
10.000.000	Ten million





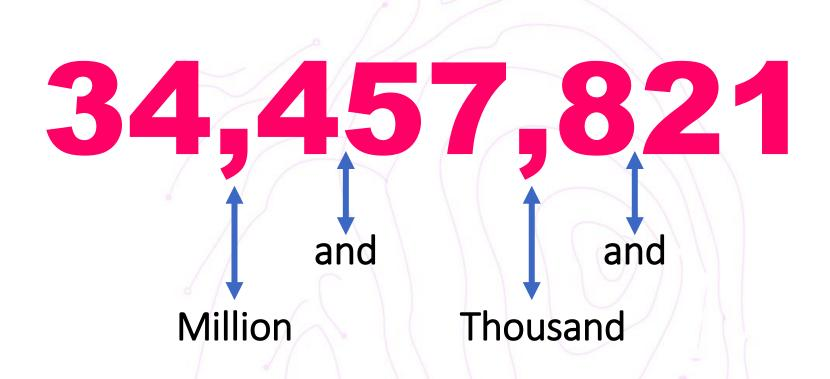


CONECTAN 🗸

OUE

How to say big numbers in English?

NUMBERS



Thirty-four million, four hundred and fifty-seven thousand, eight hundred and twenty-one.





NUMBERS How to say phone numbers in English?

What's your phone number?

lt's... 3692 5848

In English we say each number individually.

You can say the number 0 as the letter (oh) or as zero.

Oh Nine Oh

5059 1023 Zero Nine Zero







NUMBERS How to say phone numbers in English?

When the numbers appear consecutively.





MinTIC



LET'S PRACTICE SOME NUMBERS!

Go to iMaster platform and solve the listening activity proposed.







COUNTRIES & NATIONALITIES







LET'S TALK!

What's your favorite country? Why?





MinTIC



WHERE ARE YOU FROM?





COUNTRIES & NATIONALITIES









LET'S PRACTICE!

Go to iMaster platform and solve the crossword activity proposed.







El futuro digital

es de todos

MinTIC

Go to Live Worksheets and solve the activity about countries and nationalities.

https://www.liveworksheets.com/worksheets/en/English as a Second Language (ESL)/ Countries and nationalities/G4-U2-Country and nationality cg2266167yv







LET'S PRACTICE LISTENING!

Go to Live Worksheets and solve the activity proposed.

https://es.liveworksheets.com/worksheets/en/English as a Second Language (ESL)/Co untries and nationalities/Countries and Nationalities mf1342478fe







TALKING ABOUT PERSONAL INFORMATION

(Ser o Estar)







What is your occupation?

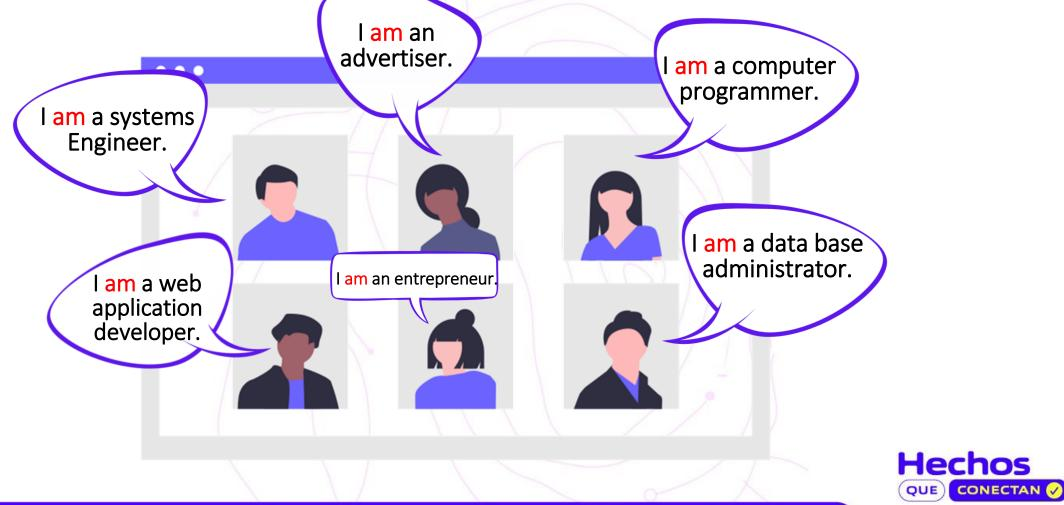









What is your occupation?









She is Katherine. She is 30 years old. She's from Brazil. She's a web designer. She's tall and slim.

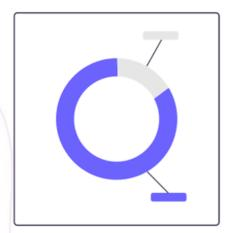








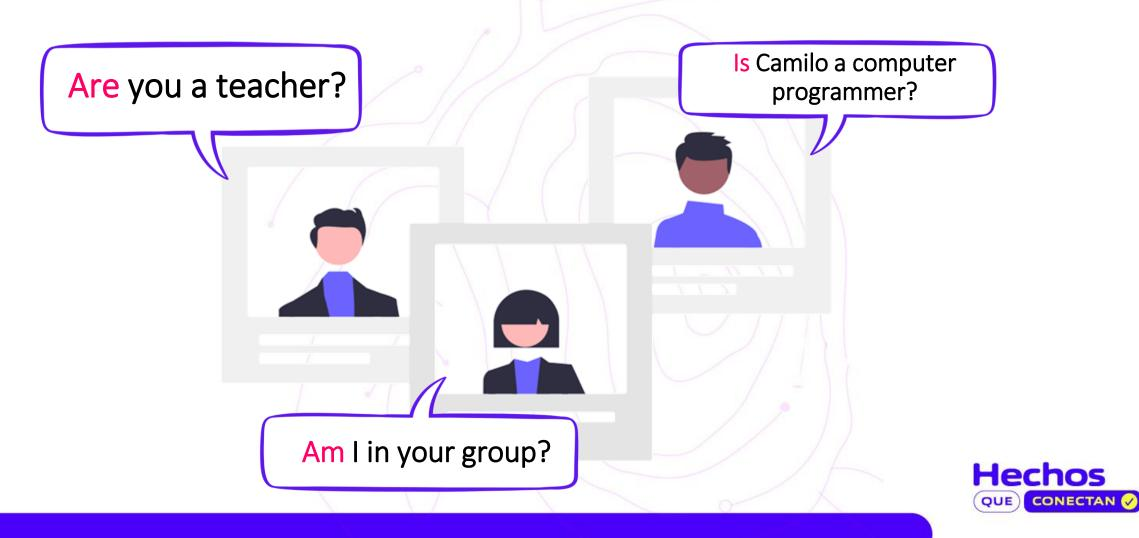
He's Pablo. He's 35 years old. He isn't from Bogotá, He's from Barranquilla. He isn't a web developer. He is a teacher. He's short.















GRAMMAR SPOT







VERB TO BE AFFIRMATIVE

SUBJECT	TOBE	COMPLEMENT	CONTRACTED FORM
I	am		l 'm
You	are		You're
Не		$\left(\begin{array}{c} \\ \\ \\ \\ \\ \\ \\ \\ \\ \\ \\ \\ \\ \\ \\ \\ \\ \\ \\$	He 's
She	is	from Medellin.	She 's
lt			lt's
We	210		We 're
They	are are		They're
			Hechos







VERB TO BE NEGATIVE

SUBJECT	TO BE	CONTRACTION	COMPLEMENT
l	am not	l'm not	
You	are not	aren't	
He She It	is not	isn't	an entrepreneur.
We	aranat	aran't	
They	are not	aren't	/







VERB TO BE INTERROGATIVE

TO BE	SUBJECT	COMPLEMENT	QUESTION MARK	
am		in your group		
are	You			
is	he she it	data base administrator	?	
	we			
are	they		~))	





MinTIC



LET'S DO A QUIZ!

Go to iMaster platform and solve the quiz about personal information.







NOW IT'S YOUR TURN

Choose a person you admire the most and provide a description about him/her using the forum.

*include a picture and personal information: name, age, occupation, nationality, physical description, etc.

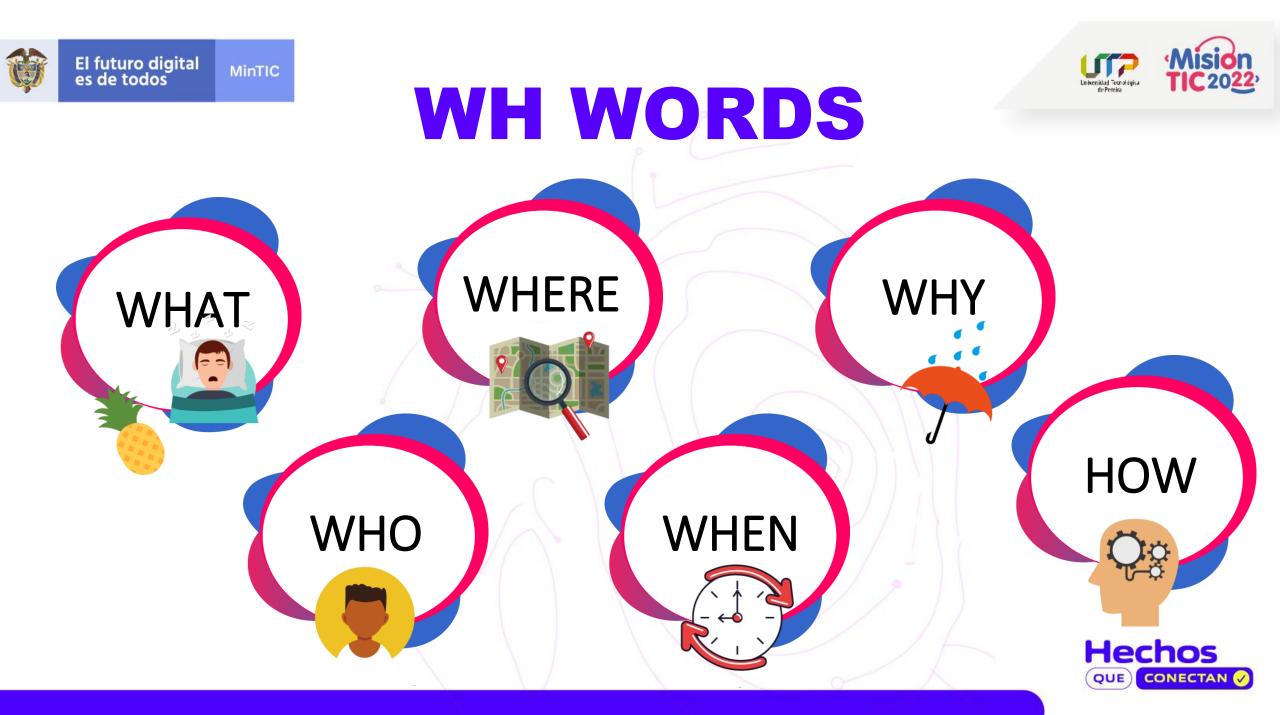
















WH QUESTIONS

They are used to give an appropriate information rather than to answer "yes" or "no".

WH	EXAMPLE	
What	What is your name?	
Where	Where are you from?	
When	When is the computer programming class?	
Who	Who is your best friend?	
Why	Why are you late?	
How	How are you?	







WH QUESTION STRUCTURE

Where is your boyfriend now?

WH + verb to be + subject + complement + ?









LET'S PRACTICE!

Go to iMaster platform and solve the WH activity proposed.







LET'S PRACTICE!

Go to Wordwall and practice a little bit!

https://wordwall.net/es/resource/865881







READING

Go to iMaster platform and solve the reading activity: CRAZY ALARM CLOCKS.

